## Targus LAPTOP CHARGER with tablet and smartphone Charger

2 YEARS LIMITED WARRANTY: We pride ourselves on the quality of our products. For complete warranty details and a list of our worldwide offices, please visit www. targus.com. Features and specifications are subject to change without notice. All trademarks and registered trademarks are the property of their respective owners. All rights reserved. Apple, if Pad. iPod. iPod touch, iPod classic, iPod nano, and iPhone are registered trademarks of Apple Inc., registered in the U.S. and other countries. @2012 Manufactured or imported by Targus Group International, Inc. (for U.S. sales: 1211 North Miller Street, Anaheim, CAS2806 USA)

FC (V) (Q) (S) 🙆 🎝

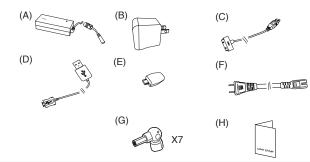
# User Guide

#### Introduction

Thank you for your purchase of the Targus Laptop Charger with Tablet and Smartphone Charger. The laptop charger will power your laptop while the Tablet and Phone Charging Kit will power your mobile devices.

### Contents

(A) Targus Laptop Charger (B) USB Charger 2.1A (C) Apple Cable (D) Micro-USB Cable (E) Mini-USB Tip (F) AC Power Cord (G) 7 Laptop Power Tips (H) User Guide



Find your laptop's brand on the table below.

Laptop Manufacturer	Compatible Power Tip(s)	
ACER	A, T, P	
ASUS	P, T	
COMPAQ	P, T, Q	
DELL	P, D	Find your laptop's brand     Identify the correct tip     (H) (test fit in laptop if     needed)     All tips listed are for     laptops that require be- tween 19 and 20 volts. If     your laptop requires 16     volts, it will not work with     this charger. If you have     any doubts, please     check the compatibility     atlargus.com or call our     Compatibility Hotline.
FUJITSU	Р	
GATEWAY	P, A	
HP	P, T, Q	
IBM/LENOVO	R, A	
PANASONIC	N	
SONY	N	
TOSHIBA	Р	
LG	A	
MSI	A	

#### TIP FINDER HOTLINE

For the fastest method to find the tip you need, please call us toll-free. 1-866-721-4805



#### **TIPS FROM TARGUS!**

Register your Targus Laptop Charger and take advantage of our **Tips from Targus!** program:

Free Tips\* for future laptops

To register, visit our website at www.targus.com/register.

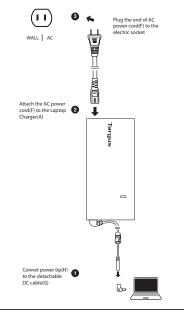
\*Shipping and handling fees apply. Visit http://www.targus.com/register for complete terms and conditions of this offer.

#### **Compatibility Hotline**

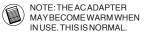
Need help setting up your Targus Laptop Charger? Not sure which tip to use? Call our 24-hour, toll-free hotline at **1-866-721-4805**. Or visit our website at: **www.targus.com/power** 

If you can't find the tip you need, you don't need to return to the store, just call us and we'll help you immediately!

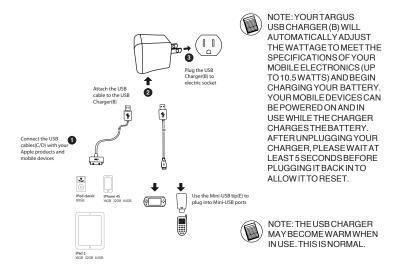
#### **Charging Your Laptop**



NOTE: YOUR TARGUS LAPTOP CHARGER (A) WILL AUTOMATICALLY ADJUST **THE WATTAGE TO MEET** THE SPECIFICATIONS OF YOUR LAPTOP (UP TO 90 WATTS) AND BEGIN CHARGING YOUR LAPTOP BATTERY, YOURLAPTOP **CANBEPOWEREDONAND** IN USE WHILE THE ADAPTER CHARGESTHE BATTERY. AFTER UNPLUGGING YOUR ADAPTER, PLEASE WAIT AT LEAST5SECONDS BEFORE PLUGGING IT BACK IN TO ALLOWITTO RESET.



#### Charging Your Mobile Electronics



#### **Technical Support**

For technical questions, please visit:

US

Internet: www.targus.com/support.asp

#### **Product Registration**

Targus recommends that you register your Targus accessory shortly after purchasing it. Go to: http://www.targus.com/registration.asp

You will need to provide your full name, email address, country of residence and product information.

#### Warranty

Targus warrants this product to be free from defects in materials and workmanship for two years. If your Targus accessory is found to be defective within that time, we will promptly repair or replace it. This warranty does not cover accidental damage, wear and tear, or consequential or incidental loss. Under no conditions is Targus liable for loss of, or damage to devices; nor loss of, or damage to, programs, records, or data; nor any consequential or incidental damages, even if Targus has been informed of their possibility. This warranty does not affect your statutory rights.

### **Regulatory Compliance**

This device complies with Part 15 of the FCC Rules. Operation is subject to the following two conditions: (1) This device may not cause harmful interference, and (2) This device must accept any interference received, including interference that may cause undesired operation.

#### FCC Statement Tested to Comply

This equipment has been tested and found to comply with the limits of a Class B digital device, pursuant to Part 15 of the FCC Rules. These limits are designed to provide reasonable protection against harmful interference in a residential installation. This equipment generates, uses, and can radiate radio frequency energy and if not installed and used in accordance with the instructions, may cause harmful interference to radio communications. However, there is no guarantee that interference will not occur in a particular installation. If this equipment does cause harmful interference to radio or television reception, which can be determined by turning the equipment off and on, the user is encouraged to try to correct the interference by one or more of the following measures:

·Reorient or relocate the receiving antenna;

·Increase the separation between the equipment and receiver;

 Connect the equipment into an outlet on a circuit different from that to which the receiver is connected;

·Consult the dealer or an experienced radio/TV technician for help.

Changes or modifications not authorized by the party responsible for compliance could void the user's authority to operate this product.

Features and specifications are subject to change without notice. All trademarks and registered trademarks are the property of their respective owners. Apple, IPad, IPod, IPod touch, IPod classic, IPod nano, and IPhone are registered trademarks of Apple Inc., registered in the U.S. and other countries. All right reserved. ©2012, Targus Group International, Inc. and Targus, Inc, Anaheim, CA92806, USA.